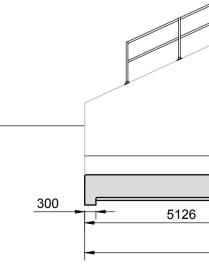


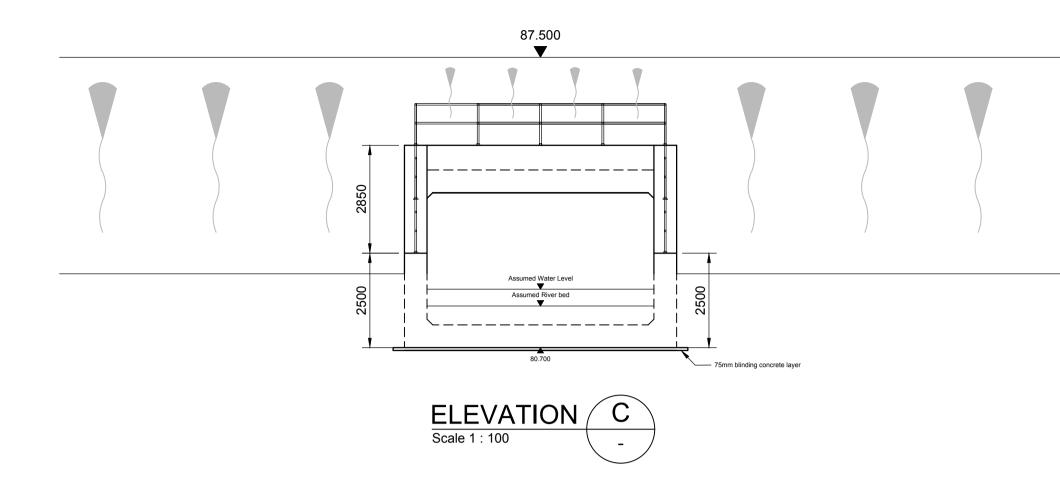


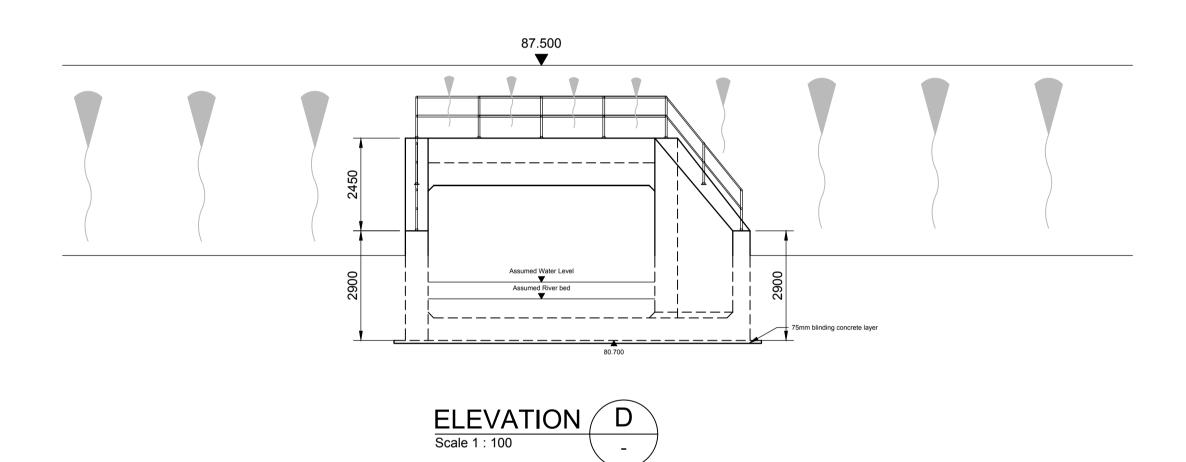
Galvanized Steel Guardrail —

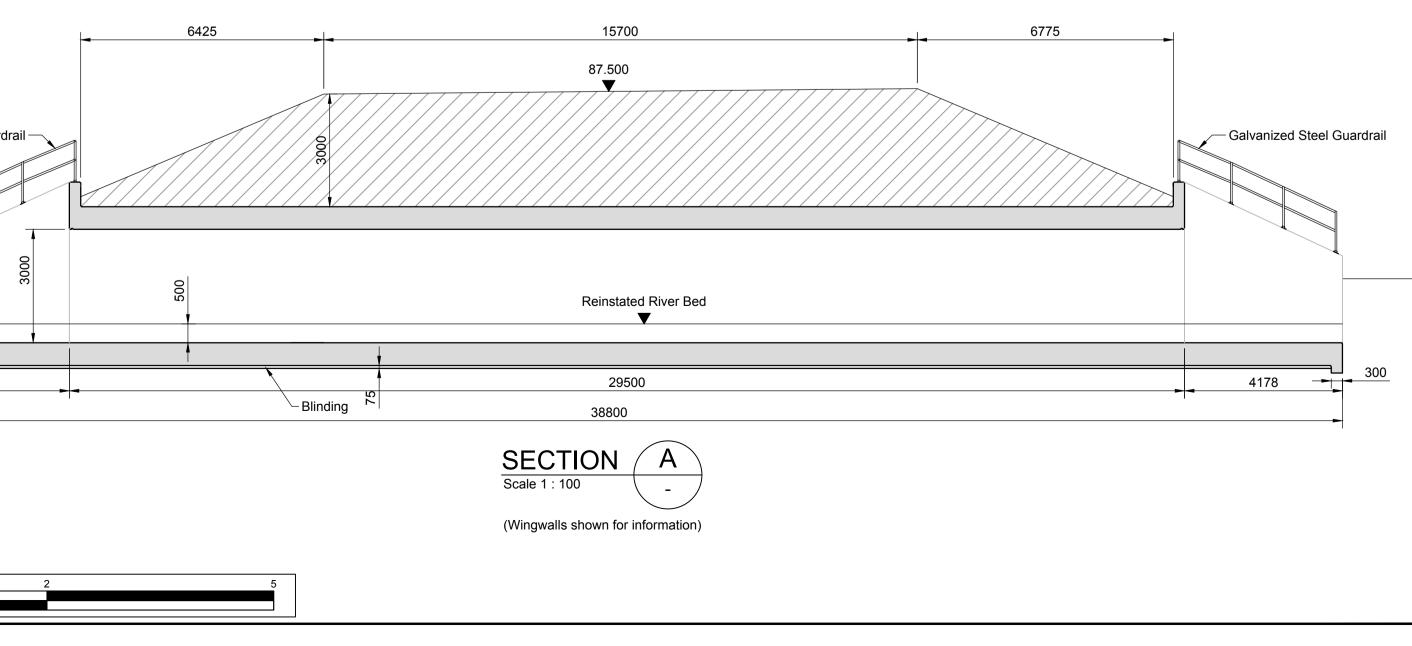



0	2	5	10	20	METRES @ 1:100	1	2	5	10	METRES @ 1:50	0.5

METRES @ 1:200









- 1. Do not scale from this drawing.
- 2. All dimensions are given in millimetres unless noted otherwise.
- 3. All levels are in mAOD
- 4. All chamfers to be 25x25mm unless noted otherwise.
- 5. This drawing shows preliminary design only and is subject to detailed design.
- Foundation type/size is subject to change and is to be confirmed by the Geotechnical Design Report.
- Waterproofing:
 All buried concrete surfaces shall be treated with two coats of epoxy resin waterproofing paint.



P0x	XXX. YYYY					
Rev	Rev. Date	Purpose of revision	Drawn	Checkd	Rev'd	Apprv'
Client		Tel:+44(0)161 253 6000 Fax:+44(0)161 23: www.jacobs.com		١		
Project		CORK CULVERT XC219				
Drawin	GEN	NERAL ARRANG River Awbeg Cul			T	
Drawing	g status	FOR INFORMATIO	N			
Seele						

